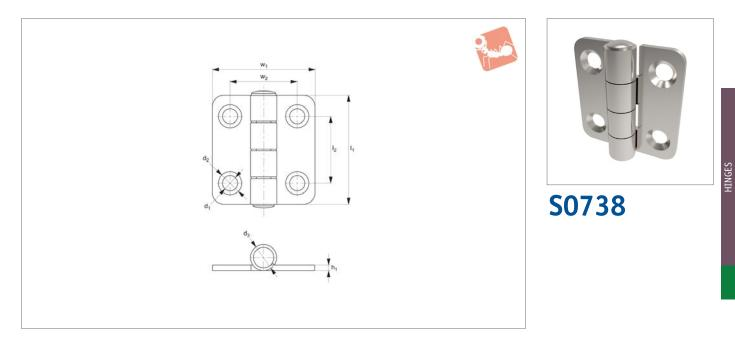


# Surface Mount - Leaf Hinges screw mount - stainless stel





### Material

Hinge: polishing stainless steel.

**Technical Notes** Opening angle 180°.

Order No.	h <sub>1</sub>	Ι <sub>1</sub>	I <sub>2</sub>	$w_1$	w <sub>2</sub>	F <sub>x</sub>	F,	d <sub>1</sub>	d <sub>2</sub>	d <sub>3</sub>
S0738.AW0037	2	37	22.5	35	23	745	1090	5.2	8	9



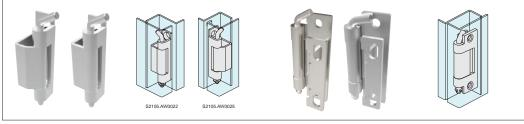


# Wide Range of Solutions

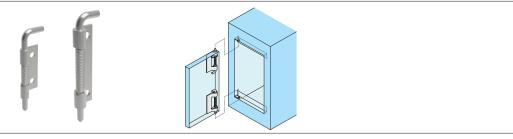


## **Concealed hinges**

For added security or a sleek enclosure design, concealed hinges offer the solution with mounting discreetly hidden away from view to avoid tampering.



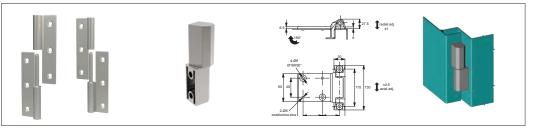
### Concealed pivot hinges



#### End mount concealed pivot hinges

# Door removal hinges

Door removal or lift-off hinges simplify removal of covers and panels to ease access for maintenance and repair, available in a selection of materials.

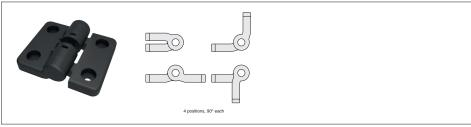


### Lift off hinges

# Torque and positioning hinges

Torque and positioning hinges offer positive location of panels, screens and displays using constant friction for a firm hold.





Detent positioning hinges



wixroyd.com

HINGES



# Wide Range of Solutions



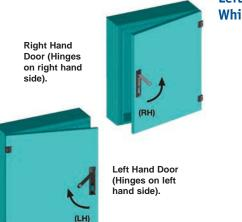
Wixroyd have a diverse range of hinges to suit most industrial applications in a wide range of materials and finishes.

Throughout our catalogue we refer to parts as being of a "Left" or "Right" type or hand. Which type you need, is most easily explained as follows;

Orientate your application so that when opened the door/panel comes towards you. With this orientation in mind, look to see on which side of the door/panel the hinges are mounted?

If the hinges are on the left side of the door/panel then you require "Left" type products. If the hinges are on the right side of the door/panel then you require "Right" type products.

The illustration on the right clearly indicates the layout and orientation of the door where a "left" or "right" product is used.



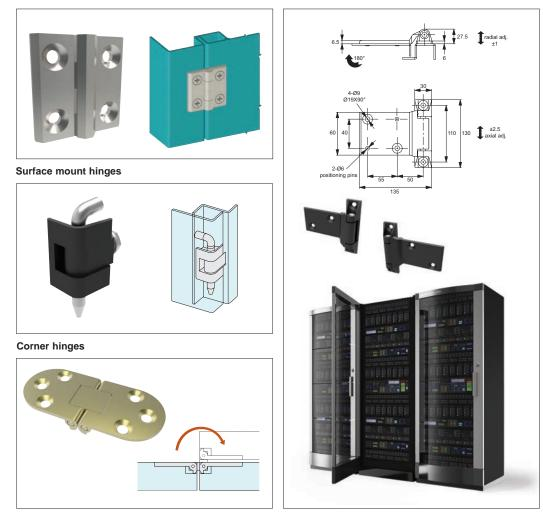
## Left or right type: Which do you need?

o you need?

# Hinges

External or surface mount hinges have a wide range of application on electrical panels, sheet metal enclosures, generators and heating and venting applications.

**External hinges** 



Flush mount hinges



Surface mount hinges

