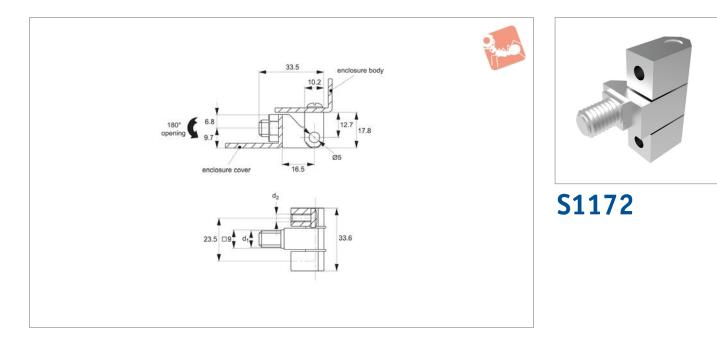


Surface Mount - In-line Hinges

intergrated stud and screw mount - zinc



HINGES



Material

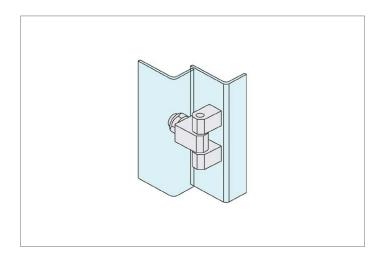
Hinge: die cast zinc. Pin: steel. angle 180°.

Technical Notes For electrical panels and covers. Opening

Parts supplied tightly fitted.

Tips

Order No.	Finish	Size	F _x kN	F _y kN	d ₁	d ₂	Opening angle
S1172.AW0010	Chrome	33 x 21	1.2	1.0	M 8	M 4	180°
S1172.AW0020	Black Coated	33 x 21	1.2	1.0	M 8	M 4	180°





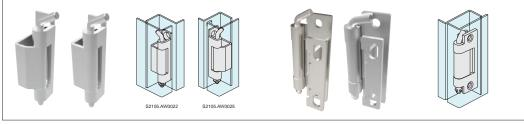


Wide Range of Solutions

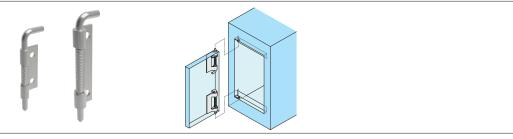


Concealed hinges

For added security or a sleek enclosure design, concealed hinges offer the solution with mounting discreetly hidden away from view to avoid tampering.



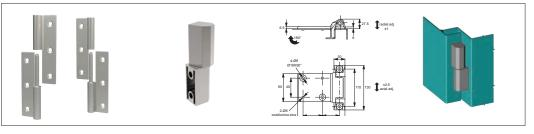
Concealed pivot hinges



End mount concealed pivot hinges

Door removal hinges

Door removal or lift-off hinges simplify removal of covers and panels to ease access for maintenance and repair, available in a selection of materials.

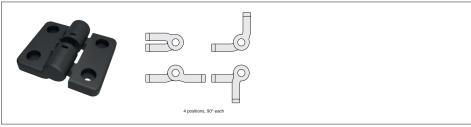


Lift off hinges

Torque and positioning hinges

Torque and positioning hinges offer positive location of panels, screens and displays using constant friction for a firm hold.





Detent positioning hinges



wixroyd.com

HINGES



Wide Range of Solutions



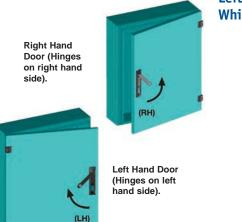
Wixroyd have a diverse range of hinges to suit most industrial applications in a wide range of materials and finishes.

Throughout our catalogue we refer to parts as being of a "Left" or "Right" type or hand. Which type you need, is most easily explained as follows;

Orientate your application so that when opened the door/panel comes towards you. With this orientation in mind, look to see on which side of the door/panel the hinges are mounted?

If the hinges are on the left side of the door/panel then you require "Left" type products. If the hinges are on the right side of the door/panel then you require "Right" type products.

The illustration on the right clearly indicates the layout and orientation of the door where a "left" or "right" product is used.



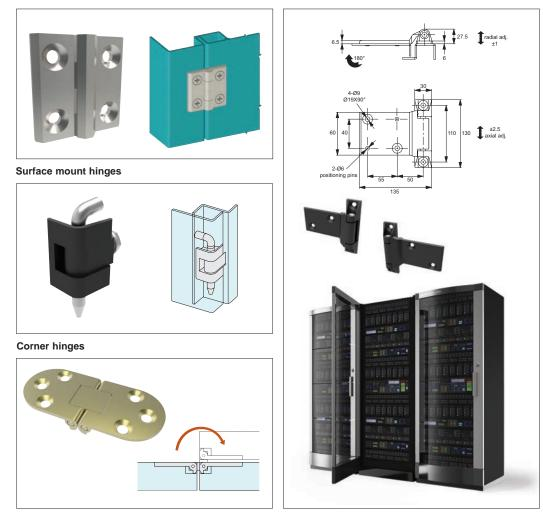
Left or right type: Which do you need?

o you need?

Hinges

External or surface mount hinges have a wide range of application on electrical panels, sheet metal enclosures, generators and heating and venting applications.

External hinges



Flush mount hinges



Surface mount hinges

