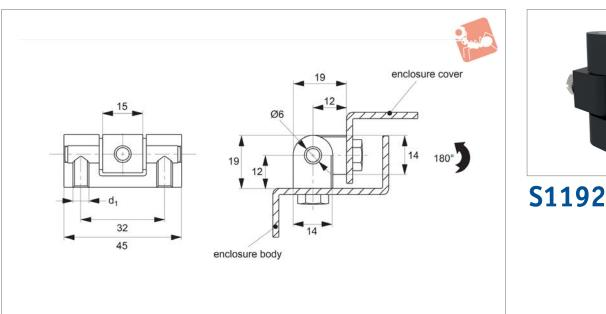


# Surface Mount - In-line Hinges

bolt-on - zinc

# Hinges





HINGES

#### Material

Hinge: die cast zinc. Pin: steel, nickel-plated. Bushing: PA. Not supplied: SCREWS.

#### **Technical Notes**

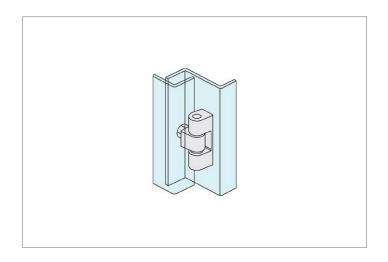
Universal left or right hand opening doors. For external mounting on cabinets, surface mounted doors, sheet metal doors etc. Mounting via concealed 3 x M6 screws.

Max. opening angle 180°.

### Tips

Parts supplied tightly fitted.

Order No.	Finish	Size	F <sub>x</sub> kN	F kŇ	$d_1$	Opening angle
S1192.AW0010	Chrome	45 x 14	1.675	2.0	M 6	180°
S1192.AW0020	Black Coated	45 x 14	1.675	2.0	M 6	180°





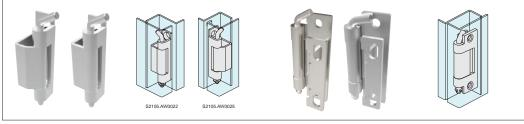


## Wide Range of Solutions

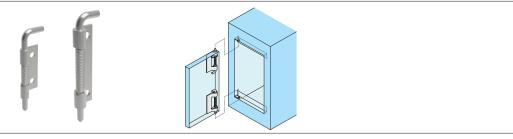


### **Concealed hinges**

For added security or a sleek enclosure design, concealed hinges offer the solution with mounting discreetly hidden away from view to avoid tampering.



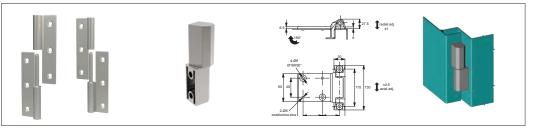
#### Concealed pivot hinges



#### End mount concealed pivot hinges

### Door removal hinges

Door removal or lift-off hinges simplify removal of covers and panels to ease access for maintenance and repair, available in a selection of materials.

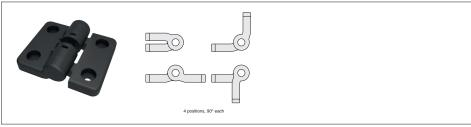


#### Lift off hinges

# Torque and positioning hinges

Torque and positioning hinges offer positive location of panels, screens and displays using constant friction for a firm hold.





Detent positioning hinges



wixroyd.com

HINGES



## Wide Range of Solutions



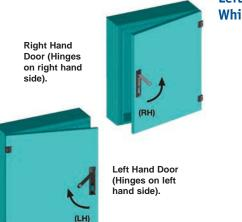
Wixroyd have a diverse range of hinges to suit most industrial applications in a wide range of materials and finishes.

Throughout our catalogue we refer to parts as being of a "Left" or "Right" type or hand. Which type you need, is most easily explained as follows;

Orientate your application so that when opened the door/panel comes towards you. With this orientation in mind, look to see on which side of the door/panel the hinges are mounted?

If the hinges are on the left side of the door/panel then you require "Left" type products. If the hinges are on the right side of the door/panel then you require "Right" type products.

The illustration on the right clearly indicates the layout and orientation of the door where a "left" or "right" product is used.



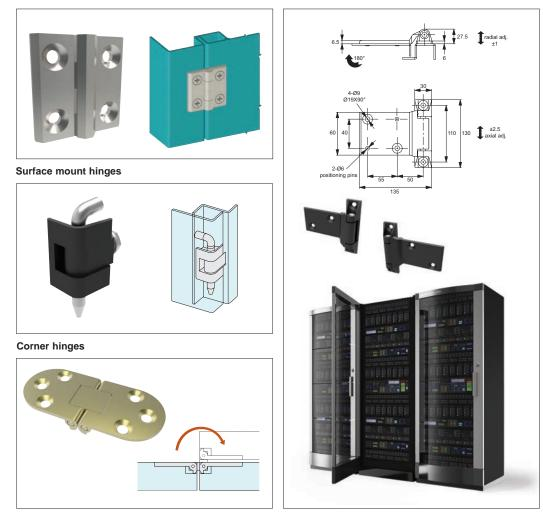
#### Left or right type: Which do you need?

o you need?

## Hinges

External or surface mount hinges have a wide range of application on electrical panels, sheet metal enclosures, generators and heating and venting applications.

**External hinges** 



Flush mount hinges



Surface mount hinges

