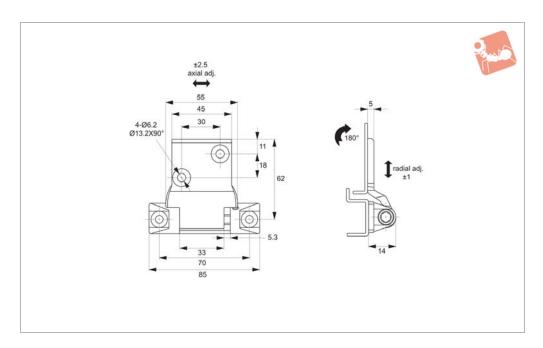


Surface Mount - HVAC Applications

axial adjustment - screw mount - zinc







S1806

Material

Die cast zinc, black powder coated . Shaft: stainless steel AISI 304. Bearing: delrin plastic.

Technical Notes

Ideal for heating and ventilation applica-

tions, for use on flat panels and covers. Increase off-set via use of additional spacers, for your own design (not supplied).

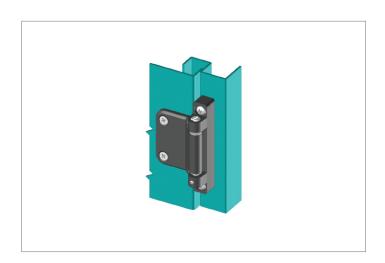
Mounting via M5 screws

Mounting via M5 screws. Max. opening angle 180°.

Tips

Maximum 5.3mm axial adjustment.

Order No.	Type	Finish	Size	F _x kN	F _y kN	Opening angle
S1806.AW0010	Left Hand	Black coated	85 x 77	1.5	1.3	180°
S1806.AW0020	Right Hand	Black coated	85 x 77	1.5	1.3	180°





Hinges

Wide Range of Solutions

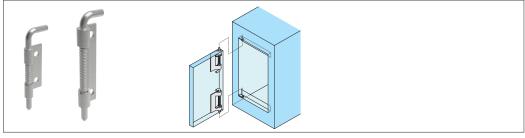


Concealed hinges

For added security or a sleek enclosure design, concealed hinges offer the solution with mounting discreetly hidden away from view to avoid tampering.



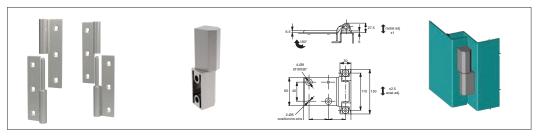
Concealed pivot hinges



End mount concealed pivot hinges

Door removal hinges

Door removal or lift-off hinges simplify removal of covers and panels to ease access for maintenance and repair, available in a selection of materials.



Lift off hinges

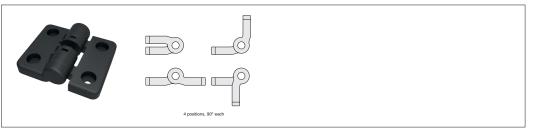
Torque and positioning hinges

2

Torque and positioning hinges offer positive location of panels, screens and displays using constant friction for a firm hold.



Constant torque hinges



Detent positioning hinges



ov-WS0050-A-T-WS2300-A-THH1200-wide-range-of-solutions-b-rnh - Updated - 01-11-2022





Wixroyd have a diverse range of hinges to suit most industrial applications in a wide range of materials and finishes.

Throughout our catalogue we refer to parts as being of a "Left" or "Right" type or hand. Which type you need, is most easily explained as follows;

Orientate your application so that when opened the door/panel comes towards you. With this orientation in mind, look to see on which side of the door/panel the hinges are mounted?

If the hinges are on the left side of the door/panel then you require "Left" type products. If the hinges are on the right side of the door/panel then you require "Right" type products.

The illustration on the right clearly indicates the layout and orientation of the door where a "left" or "right" product is used.



Left or right type: Which do you need?

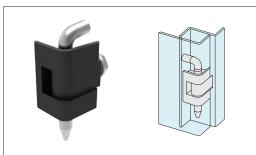
External hinges

Hinges

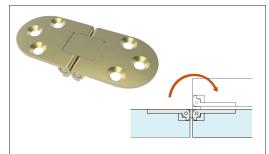
External or surface mount hinges have a wide range of application on electrical panels, sheet metal enclosures, generators and heating and venting applications.



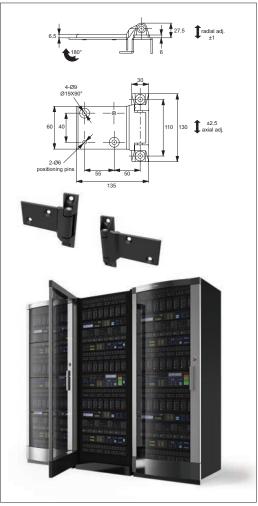
Surface mount hinges



Corner hinges



Flush mount hinges



Surface mount hinges

