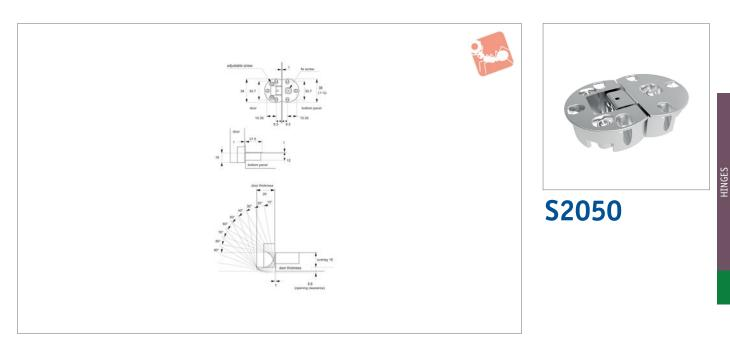


Flush Mount - Drop Lid Hinges

overlay - zinc





Material

Die cast zinc, nickel plated.

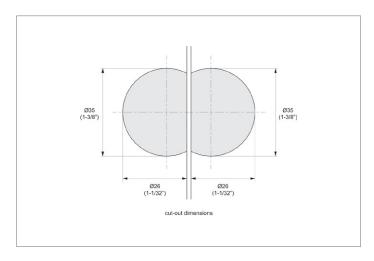
Technical Notes

Hinge flush when opened.

Order No.

S2050.AC0038





Max door thickness: 16-20mm. Overlay coverage: 14-16mm. Hinge alignment adjustable after installaton. Max. opening angle 90°.

Hinge dia.

38

Important Notes

Ideal for use in hi-fi cabinets, writing desks etc.



g 79

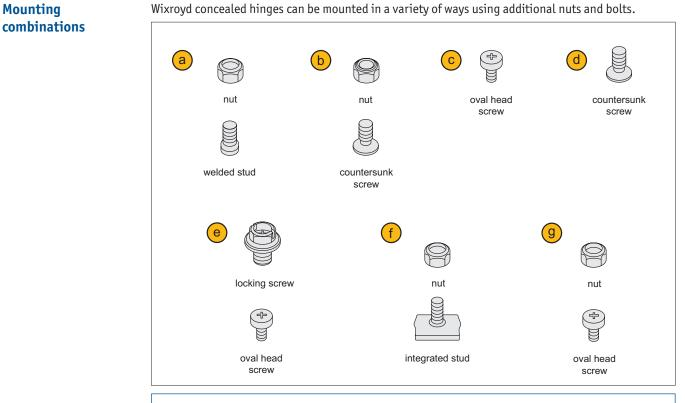


Hinges

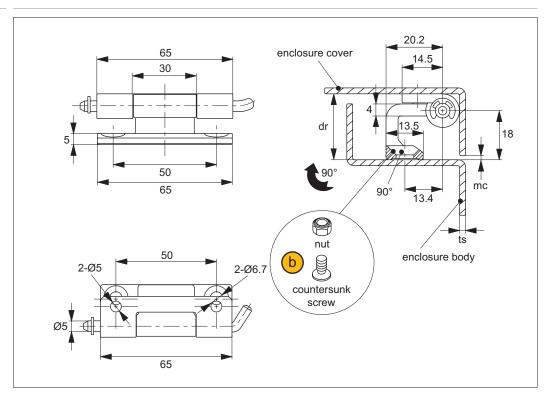
HINGES



A variety of mounting methods are available!



Important Note: Refer to individual product pages for suitable mounting options. If you have any problems please contact our Technical Sales Team.



wixroyd.com

Mounting example

In the example, mounting option (2), a nut with a countersunk screw, is used to mount the hinge onto the enclosure body.



ov-WS1901-A-THH0400-WS2300-A-THH1200-mounting-of-concealed-hinges-lnh - Updated - 01-11-2022

2